



FINISHES - INSPIRATION - CONSTRUCTION



Cabinetry is a significant part of your home. More than just a practical item for storage, cabinets are a key centerpiece in the design of a home. Shiloh Cabinetry features a seemingly endless array of choices in styles and finishes, while offering many innovative accessories to make life simpler. Because we stay ahead of trends, you are sure to find the look that elevates your home to another level.

## Contents

2	Paint Finishes
4	Stain Finishes
7	Gallery
18	Door Styles
22	Door Overlay & Inset Options
24	Specialty Finishes
26	Decorative Wood Hoods
27	Furniture Vanities
29	Construction





1 SQUARE RAISED PANEL ARCTIC & STRATUS MAPLE & AMERICAN POPLAR

### Paint Finishes

Color is everything, and painted finishes provide limitless possibilities, which is why Shiloh Cabinetry offers so many choices. Our diverse collection of standard paint colors is only the beginning. For those with a particular color in mind, our custom paint program lets you choose from the entire Sherwin Williams' palette of paint colors. Visit your local retailer for more details.




### Highlight Options on Paint

Shiloh also offers an additional finish technique on paint. Available on select paint colors, our highlight option adds an extra level of character for a more antiqued appearance. Variation of intensity is common and expected with highlight techniques.







\* 2025 TREND COLORS

### Stain Finishes

The beauty of wood is showcased with our carefully selected palette of stains. Our staining process enhances the various wood species that we offer, resulting in a beautifully finished piece of furniture for your home. When you add a glaze or highlight to one of our stains, you add an extra layer of depth and a change to the color tone, for even more possibilities. From traditional colors to modern interpretations, you are sure to find the right finish.

#### Maple



# Cherry natural

thyme

#### Red Oak



silas'

#### Hickory



\* REQUIRES A GLAZE OR HIGHLIGHT \*\* NOT AVAILABLE WITH GLAZE OR HIGHLIGHT



American Poplar			
· · · · · · · · · · · · · · · · · · ·		1 1 1 1 1 1 1	
stratus**	sky**	moss**	harbor**
PINE KENDER		Statute States	A CONTRACTOR
sterling**	thyme**	cadet**	hudson**

### Select Poplar



### White Oak, Rift Cut White Oak & Quarter-Sawn White Oak

cotton**	natur	al medium		autumn	mineral**
flagstone**	stratus	** braun	k of	morel**	cadet**
clay**	sterling	** silas*		creekside**	whitewash**
thyme**	aqua <sup>,</sup>	** sky**		almond**	straw**
	moss**		harbor**		dusk**
	hudson**		espresso		ink**


\* REQUIRES A GLAZE OR HIGHLIGHT \*\* NOT AVAILABLE WITH GLAZE OR HIGHLIGHT























SQUARE RAISED PANEL POLAR W/SLATE H.L. & CADET MAPLE & AMERICAN POPLAR









### Door Styles



Aspen cashmere w/mocha glaze maple



Bristol stratus american poplar

natural

walnut



Charleston white sands (aged) rustic alder



Beaded Century autumn w/black glaze red oak



Concord thyme maple

18





Bradford beige w/slate highlight maple



Dalton sterling american poplar



Essex dovetail gray maple




Glenbrook clary sage (olde world) maple



Hartford carbon select poplar



Landes silas w/graphite highlight alder



Greensboro arctic w/café highlight maple



Heritage walnut rustic alder



Manchester spice w/black glaze maple







Kendall bourbon cherry



Malibu straw rift cut white oak




Hanover flagstone rift-cut white oak



Lancaster cotton alder

Malibu-M1 arctic 1 piece mdf

### Door Styles



unusual gray

New Haven

Reeded Malibu

pure white

. maple

quarter sawn white oak

braun

maple





Oxford beige (olde world) maple



Napa hudson maple





Oxford w/Sculpted DF bourbon w/van dyke glaze cherry



Savannah seagull select poplar



Napa-M1 evergreen fog 1 piece mdf



Portland natural w/mocha glaze rustic alder



Shelby eggshell w/slate highlight maple



Scottsdale whitewash white oak



Square Raised sky american poplar



naval maple



Scottsdale-M1 slate Tile 1 piece mdf



Statesville clay red oak



Wilmington heatherstone select poplar

Richmond polar w/slate highlight maple





Somerset moss red oak



Summit spice w/black glaze maple



Wilmington w/Slab DF dusk red oak



Square Flat harbor red oak



Tahoe sterling american poplar



Windsor coffee w/black glaze cherry

### Door Overlay & Inset Options

Shiloh Cabinetry offers the ultimate in flexibility with nine types of framed cabinetry to combine with our great collection of door styles and finishes. With most Shiloh door styles available in any of the overlay or inset options below, just select your favorite door and finish and combine it with an overlay or inset cabinet style. Whether your kitchen design style suits overlay or inset, Shiloh has you covered.

3/8" Inset





Modern Flush Inset





Flush Inset




Square Beaded Inset

Beaded Inset

Inset





#### Visit Us Online

Visit us at shilohcabinetry.com to view our complete photo gallery featuring Shiloh cabinetry. You can also explore our large selection of finishes, learn about the construction of our cabinets, and find out where to buy Shiloh. All of this and more is just a click away. Scan the QR code with your smartphone camera to go directly to shilohcabinetry.com





### Specialty Finishes Olde World

Olde World is a painted finish, hand-distressed to simulate an old and heavily worn appearance. The Olde World finish features a random combination of some, or all of, the following finish techniques: rock dents, crackle, wearing, edge and panel gouging, brushed highlight, worm holing and more. Olde World is available on a select number of standard paint colors and on most wood species.

#### Finishes



#### Olde World Finish Techniques



rock dents



crackle





wearing





worm holing

#### Aged

The Aged Technique is a predetermined selection of numerous finish techniques to create a worn and aged appearance. The techniques possible are: edge and panel gouging, worm holing, rock dents, and wearing. The level of "Aging" is very random and inconsistent from piece to piece. The Aged Technique can be applied to all wood species (excludes Select Poplar) on any stain or paint color, but is not compatible with Olde World finishes.

### Aged Finish Techniques



HERITAGE POLAR W/CAFE H.L. & CASHMERE W/MOCHA AGED & SAND-THROUGH MAPLE




### Decorative Wood Hoods

As the centerpiece of most kitchens, the range hood should be functional and beautiful. Shiloh has one of the most extensive wood hood offerings in the industry. With more than 40 unique styles, flexible sizing and all of Shiloh's finish options, our hoods make a statement in any kitchen. Our hoods are built by our own craftsmen and have been carefully engineered for appeal, functionality, and ease of installation.









Tall Custom 12



Shiloh's furniture vanities feature custom styling and access to our wide array of finishes. Each style features a specific construction method and is built by one of our expert craftsmen. Choose from a multitude of unique styles in single or double bowl configurations. With multiple sizes, door styles and finishes available, our furniture vanities are a simple way to customize a bathroom.











Shiloh Cabinetry's construction is an example of the commitment to long-term durability. Our cabinets feature quality components and construction methods throughout. We even operate our own testing lab to check the integrity of the finished products used to build our cabinets. Compare our cabinet construction against the competition and you will see why Shiloh stands out against the rest.

- 1. Solid wood hanging rail for secure fastening to the wall
- 2. Solid wood corner blocks in base cabinets add strength and stability
- 3. 5/8" hardwood dovetail drawer standard (3/4" hardwood dovetail available)
- guides with integrated BLUMOTION soft closing mechanism)
- 5. Solid wood door (except painted finishes and Metropolitan door style)
- 6. Durable and easy to clean material
- 7. 3/4" plywood adjustable shelving with solid metal shelf clips
- 8. 1 1/2" wide solid wood frames
- 9. 3/8" plywood bottom and top (on wall cabinets)
- 10. Catalyzed conversion varnish topcoat that is smooth, very durable, and resistant to most household chemicals
- 11. 1/2" plywood sides with 1/4" wood veneer (stained) or 1/4" MDF (painted) applied on finished ends
- 12. Blum CLIP top BLUMOTION, 6-way adjustable, soft-close, concealed hinges in standard or full overlay and flush or beaded inset (includes modern inset versions). 3/8" inset uses knife hinge that does not soft-close



Construction and product specifications subject to change without notice and may vary from the information shown above. Pictured on Back: White Sands on Alder using Statesville Door

### Shiloh Construction


4. Guides are Blum TANDEM edge 7/8" extension with integrated BLUMOTION soft closing mechanism (optional Blum TANDEM full extension







shilohcabinetry.com





Kitchen Cabinet Manufactu Environmental Stewardship Program All Products Impact the Environment For ESP Program Criteria, Visit kcma.org

#### MANUFACTURED BY W. W. WOOD PRODUCTS, INC. A FAMILY-OWNED COMPANY

Due to limitations in printing or changes in manufacturing, the finishes, products, and/or specifications shown may not be accurately represented or may no longer be available. Visit a retailer to view samples and confirm availability.



LIT-SFLB 12/24